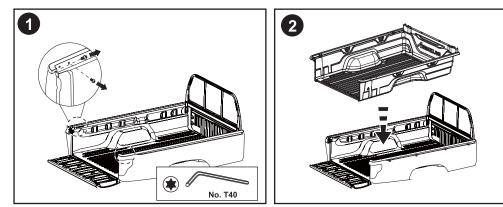
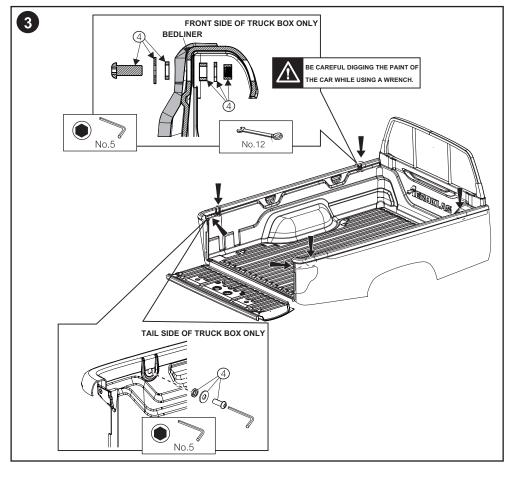


INSTALLATION MANUAL FOR ISUZU SPARK CAB LINER			
NO.	PART NAME	FIGURE	QUANTITY
1	ISUZU SPARK CAB LINER BODY		1
2	ISUZU SPARK CAB LINER TAILGATE	A CONTRACTOR	1
3	BOLT M8 SET FOR ISUZU S/C RG01 SIDE	€ 0	4
4	SOCKET SCREW M8x25 SET FOR ISUZU S/C RG01 FRONT	⊕ 000000	2
5	TAILGATE PROTECTION		1
6	TOGGLE WING		2
7	PAN HEAD SCREW M8x50 TAILGATE SET	())))))))))))))()))())())())())()())()()	2

ISUZU (D-MAX) SPARK CAB LINER

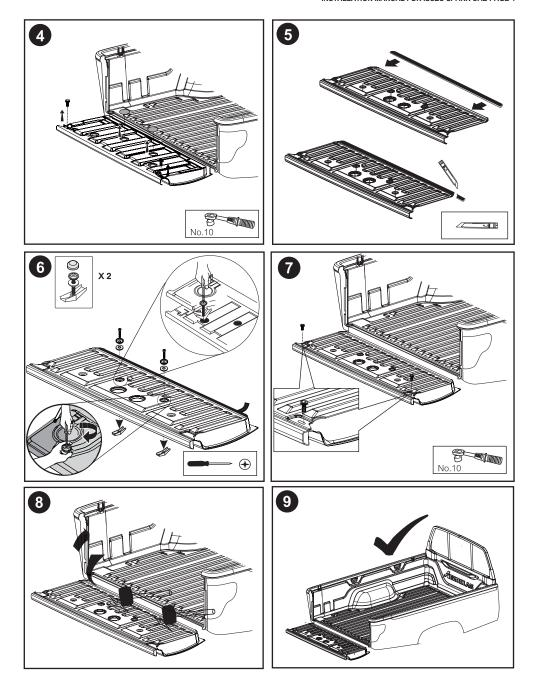
INSTALLATION MANUAL FOR ISUZU SPARK CAB PAGE 3





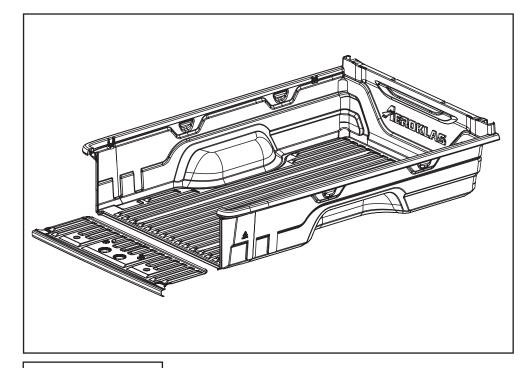


INSTALLATION MANUAL FOR ISUZU SPARK CAB PAGE 4



TEROKLAS ISUZU (D-MAX) SPARK CAB LINER

INSTALLATION MANUAL FOR ISUZU SPARK CAB PAGE 1



TOOLS USED FOR INSTALLATION







CROSS HEAD SCREWDRIVER

TORX WRENCH No. T40

RUBBER HAMMER



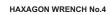






CUTTER

CLEANING FABRIC





WRENCH No. 13

BLOCK WRENCH No. 10